

Destination Data 2022

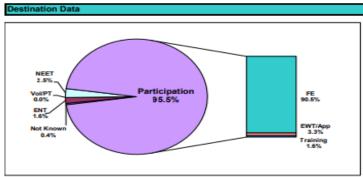
Destination Data:

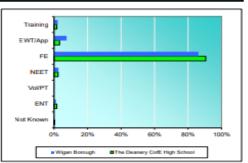
Our careers strategy and programme helps our students to develop personal and employability skills which in turn means that our students make positive transitions and achieve good destinations. All students have a one to one careers guidance interview, beginning from Y9 onwards. Students who are in care, SEND or deemed vulnerable are prioritised, however every student has at least one such face to face before the end of the spring term in year 11 and at least 2 individual guidance sessions in the 6th form. Students who are vulnerable or are lacking aspiration have multiple guidance sessions to support them as they progress through school.

Our destination data is used to:

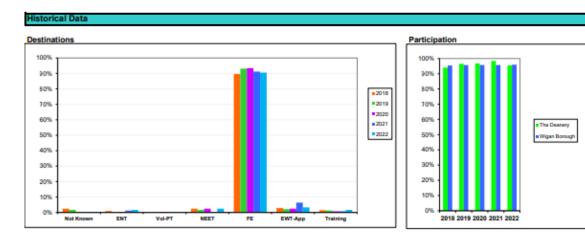
- > Determine where students go after leaving School & 6th Form
- > Track subjects' students go on to study, as well as employment areas, courses and apprenticeships.
- > Track actual destinations with intended
- ➤ Ensure that all students in Y11 prior to leaving have completed at least one application to post 16 learning
- Cross-match intended destinations with appropriateness of provision based on our knowledge of the student and tracking of careers aspirations over the five year whilst at school
- Track students who were identified as being at greater risk of NEET and liaise with Aspiring Futures to offer additional support
- > Offer contact with students once they leave School so further support can be provided through the summer or at a later stage
- Celebrate the success of our students with staff, parents/carers and local community
- > Raise the career aspirations of students currently in school through examples of past pupils
- Inform our careers provision
- > Identify courses and opportunities so that our careers leader is up to date with the changing landscape
- > Adapt our careers programme to offer a range of opportunities to students

We liaise closely with Wigan Aspiring Futures who produce Annual reports based on our Year 11 student destinations:





Activity		The Deanery CofE High School	Percentage	Wigan Borough	Percenta ge
Not Known	Not Known	1	0.41%	6	0.16%
Employment no Training	ENT	4	1.65%	42	1.09%
Voluntary & Part Time Activities	Vol/PT		0.00%	8	0.21%
NEET	NEET	6	2.47%	102	2.65%
FE	FE	220	90.53%	3320	86.19%
Employment with Training /Apprenticeships	EWT/App	8	3.29%	288	7.48%
Training	Training	4	1.65%	86	2.23%
Grand Total		243		3852	



								Participation	
		Employment with no Accredited	Voluntary & Part Time			Employment with Accredited Training/Appre		The Deanery CofE High	Wigan
Year	Not Known	Training	Activities	NEET	FE	nticeships	Training	School	Borough
2018	2.5%	1.0%	0.0%	2.5%	89.6%	3.0%	1.5%	94.1%	95.4%
2019	1.7%	0.0%	0.0%	1.7%	93.1%	2.2%	1.3%	96.5%	95.7%
2020	0.0%	0.4%	0.4%	2.5%	93.4%	2.5%	0.8%	96.7%	95.7%
2021	0.0%	1.2%	0.0%	0.4%	91.2%	6.4%	0.8%	98.4%	95.7%
2022	0.4%	1.6%	0.0%	2.5%	90.5%	3.3%	1.6%	95.5%	95.9%

2022 Participation rates have dropped slightly from the previous year but are in line with the Wigan average. There is a slight drop in the number of students who have progressed into FE, of those who gained apprenticeships. The percentage of NEET has risen but all pupils in this category are account for.

6th Form destination data is collected and tracked inhouse.

Destinations	No of Students	Percentage
University	37	50%
Apprenticeship	9	13%
Employment	8	11%
Gap Year	5	7%
3rd Year at DSF	3	4%
Continuing in Education	2	3%
Seeking Employment / Apprenticeship	6	8%
Others	1	1%
Unknown	2	3%
Total	74	100

Both sets of data reflect the success of our careers programme and the effectiveness of our careers guidance.